

C22 SERIES EVAPORATOR UNITS — UP-FLO AIR-CONDITIONING AND HEAT PUMP

C22

Bulletin #210001 October 1993 Supersedes May 1993

*12,100 to 73,000 Btuh (3.5 to 21.4 kW) Cooling Capacity

*ARI Standard 210/240 Certified Ratings with Matching Outdoor Unit

Applications — Lennox designed and built up-flo evaporator coils can easily be installed with most Lennox up-flo furnaces. Coils match most plenum openings of Lennox furnaces. See Coil to Furnace Selector in this bulletin for more information. See condensing units bulletins (section Cooling Units — Condensing Units) for evaporator unit applications and cooling capacities. See heat pump outdoor unit bulletins (section Heat Pumps — Matched Remote Systems) for indoor coil applications and cooling and heating capacities. See FM21 bulletin in Heat Pumps — Matched Remote Systems for more information.

Construction - Lennox designed and fabricated coils are constructed of precisely spaced ripple-edged enhanced aluminum fins machine fitted to rifled copper tubes. Lanced fins allow for maximum exposure of fin surface to air stream. Copper rifled tubing construction provides long coil life and ease of service. Rifled tubing provides superior refrigerant flow resulting in maximum heat transfer. Twin coils assembled in an "A" configuration provides extra large surface and contact area for maximum efficiency. Fins have collars that grip tubing for maximum contact area resulting in excellent heat transfer. Flared shoulder tubing joints and silver soldering provide tight leakproof joints. Coils are thoroughly tested under pressure to insure leakproof construction. Drainpan is constructed of a non-corrosive polymer and has dual 3/4 inch (19 mm) fpt drain connections. Two-piece end panel allows easy access for coil servicing and cleaning. Refrigerant lines are equipped with sweat connections on both suction (vapor) and liquid line.

Fully Tested — Evaporator units have been thoroughly tested with matching condensing and heat pump units in the Lennox Research Laboratory environmental test room. Air resistance data is from tests conducted in the Lennox air test chamber. Coil assemblies are shipped factory assembled and ready for installation.

Check and Expansion Valve Kit Furnished — Check and expansion valve is factory installed on all models.

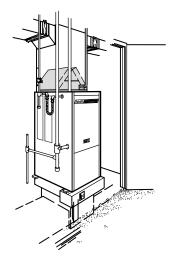
Adjustable Coil Adaptor Base Furnished — Adjustable adaptor base is furnished with coils to provide quick and easy installation in a wide variety of applications. See Coil to Furnace Selector, dimension drawings and application drawings.

CF30-00 Non-Adjustable Adaptor Base (Optional) — Fixed width base (46J43) is available for C22 installations with G20E-Q5/6-150 model furnaces. See Specifications table, Coil to Furnace Selector, dimension drawings and application drawings.

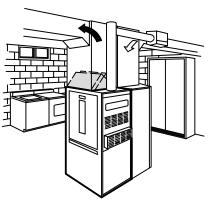
Full Height Empty Coil Cabinet Cabinet (Optional) — Cabinets are fully insulated with thick fiberglass insulation and are constructed of heavy gauge steel with a deluxe baked-on enamel paint finish. Bend-up flanges are provided in outlet opening of cabinet for ease of plenum connection in conventional. See Specifications tables, Empty Coil Cabinet to Furnace Selector and dimension drawing.

Up-Flo Coil Twinning Kit (Optional) — Twinning kit LB-65597A **(30J76)** is available to operate two C22-41, C22-46 or C22-65 coils simultaneously with one HS17 condensing unit and two furnaces. Kit contains necessary plumbing fittings to interconnect coils. Must be ordered extra.

Typical Applications



Closet Installation With Pulse21® Furnace and Electronic Air Cleaner



Utility Room Installation With G20E Whisperheat™ Furnace and Humidifier

SPECIFICATIONS

	Model N	lo.	C22-21-TXV	C22-26-TXV	C22-26W-TXV	C22-31-TXV	C22-31W-TXV
	Net face area	a — sq. ft. (m²)	3.11 (0.29)	4.0 (0.37)	4.0 (0.37)	4.0 (0.37)	4.0 (0.37)
Evaporator	Tube diamet	er — in. (mm)	3/8 (9.5)	3/8 (9.5)	3/8 (9.5)	3/8 (9.5)	3/8 (9.5)
Coil	No. of rows		2	2	2	3	3
	Fins per inch	(m)	15 (590)3	15 (590)	15 (590)	12 (472)	12 (472)
Suction (vapor) line connection — in. (mm) sweat			5/8 (15.9)	5/8 (15.9)	5/8 (15.9)	3/4 (19)	3/4 (19)
Liquid line connection — in. (mm) sweat			3/8 (9.5)	3/8 (9.5)	3/8 (9.5)	3/8 (9.5)	3/8 (9.5)
Condensate d	rain (fpt) — in.	(mm)	(2) 3/4	(2) 3/4	(2) 3/4	(2) 3/4	(2) 3/4
Refrigerant			HCFC-22	HCFC-22 HCFC-22 HCFC-22		HCFC-22	HCFC-22
Coil shipping	weight — lbs.	(kg) 1 package	31 (14)	32 (15)	36 (16)	42 (19)	46 (21)
*Expansion Device Furnished			Check and Expansion Valve				
Full He		Catalog No.	98H79	98H80	98H81	98H80	98H81
Empty Co (Opti	onal)	Ship Wt. — Ibs. (kg)	8 (4)	10 (5)	14 (6)	10 (5)	14 (6)

^{*}Furnished and factory installed.

SPECIFICATIONS

	Model N	lo.	C22-41-TXV	C22-46-TXV	C22-51-TXV	C22-65-TXV		
	Net face area	— sq. ft. (m²)	4.44 (0.41)	6.71 (0.62)	7.58 (0.70)	7.58 (0.70)		
Evaporator	Tube diameter	· — in. (mm)	3/8 (9.5)	3/8 (9.5)	3/8 (9.5)	3/8 (9.5)		
Coil	No. of rows		3 2		2	3		
	Fins per inch (m)	12 (472)	15 (590)	15 (590)	12 (472)		
Suction (vapo	or) line connecti	on — in. (mm) sweat	3/4 (19)	7/8 (22.2)	7/8 (22.2)	1-1/8 (28.6)		
Liquid line co	nnection — in.	nnection — in. (mm) sweat		3/8 (9.5)	3/8 (9.5) 3/8 (9.5)			
Condensate of	te drain (fpt) — in. (mm)		(2) 3/4	(2) 3/4	(2) 3/4 (2) 3/4 (2) 3/4			
Refrigerant			HCFC-22	HCFC-22	HCFC-22	HCFC-22		
Coil shipping	weight — lbs. (kg) 1 package	43 (20)	50 (23)	51 (23)	62 (28)		
*Expansion [evice Furnished	d		Check and E	expansion Valve			
Non-Adjustal	ole Coil Adaptor	Base (Optional)			CF30-00 (46J43)			
Full Height Empty Coil Cabinet	Height	Catalog No.	98H82	98H83	98H84	98H84		
	ional)	Ship Wt. — Ibs. (kg)	22 (10)	26 (12)	32 (15)	32 (15)		
Coil Twinning	Kit (Optional)		LB-65597	A (30J76)		LB-65597A (30J76)		

^{*}Furnished and factory installed.

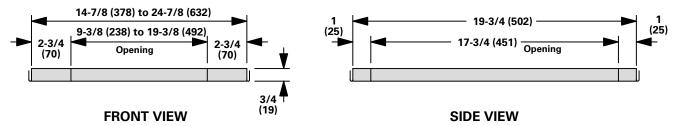
AIR RESISTANCE

	Air Vo	olume	Total Resistance			
Model No.	cfm	L/s	in. w.g.	Pa		
	300	140	.03	7		
C22-21	400	190	.05	12		
G22-21	600	285	.10	25		
	700	330	.13	32		
	400 190	.04	10			
	600	285	.08	20		
C22-26 C22-26W	800	380	.13	32		
	1000	470	.20	50		
	1200	570	.27	67		
	600	285	.09	22		
	800	380	.16	40		
C22-31 C22-31W	1000	470	.24	60		
	1200	570	.34	85		
	1400	660	.44	109		
	800	380	.10	25		
	1000	470	.15	37		
C22-41	1200	570	.21	52		
	1400	660	.28	70		
	1600	760	.36	90		

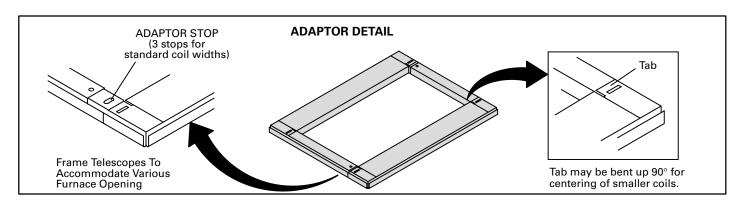
Model No.	Air Vo	olume	Total Resistance			
Wiodel No.	cfm	L/s	in. w.g.	Pa		
	1000	470	.07	17		
	1200	570	.10	25		
	1400	660	.13	32		
C22-46	1600	760	.17	42		
	1800	850	.21	52		
	2000	940	.25	62		
	2200	1040	.30	75		
	1200	570	.09	22		
	1400	660	.12	30		
C22-51	1600	760	.15	37		
C22-51	1800	850	.19	47		
	2000	940	.23	57		
	2200	1040	.27	67		
	1600	760	.15	37		
	1800	850	.18	45		
C22-65	2000	940	.22	55		
	2200	1040	.26	65		
	2400	1130	.31	77		

DIMENSIONS — inches (mm)

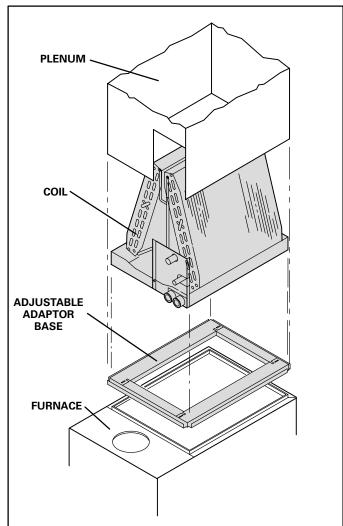
ADJUSTABLE ADAPTOR BASE (Furnished With C22 Coil)



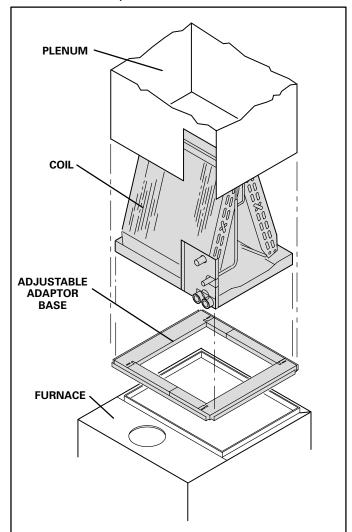
NOTE — Adaptor base is not required with empty coil cabinet.



C22-21, C22-26(W), C22-31(W) AND C22-41 COILS

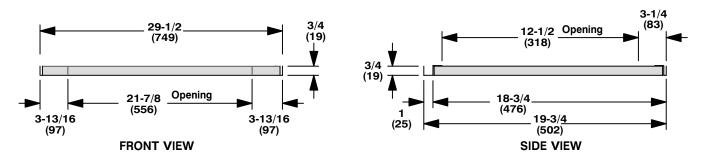


C22-46, C22-51 AND C22-65 COILS



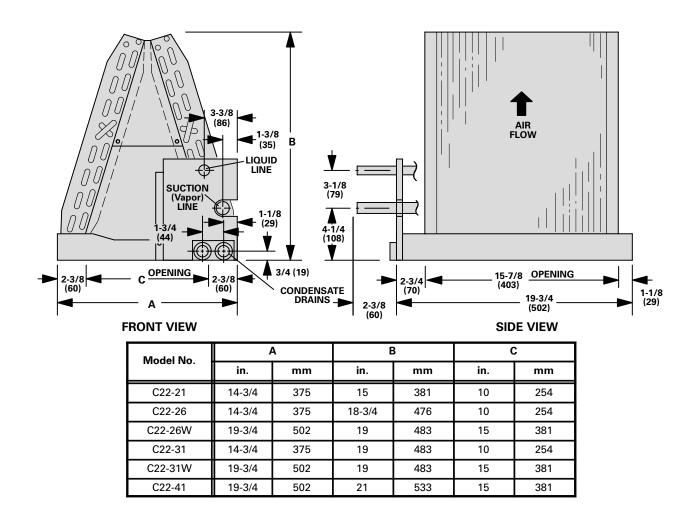
ACCESSORY DIMENSIONS — inches (mm)

CF30-00 ADAPTOR BASE (46J43) For G20Q5/6E-150 Only

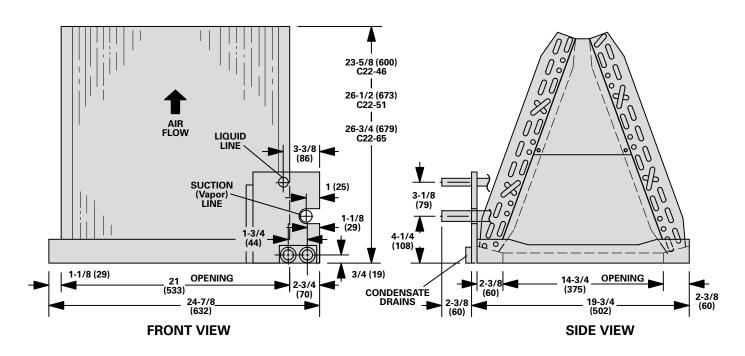


NOTE — Adaptor base is not required with empty coil cabinet.

C22-21, C22-26, C22-26W, C22-31, C22-31W AND C22-41 COILS



C22-46, C22-51 AND C22-65 COILS



ADJUSTABLE COIL ADAPTOR BASE TO FURNACE SELECTOR

F	∕lodel No.				Co	il Model Nun	nber			
rurnace i	vioaei ivo.	C22-21	C22-26	C22-26W	C22-31	C22-31W	C22-41	C22-46	C22-51	C22-65
	Ω2-50									
	Q3-50]	Х		
	Q2-75									
GOOF	Q3-75							Х		
G20L G20X	Q4-75									
	Q3/4-100									
	Q5/6-100									
G20E G20X G20E G21 G23 G24M	Q3/4-125									
	Q5/6-125									
G20E	Q5/6-150							*CF30-00	*CF30-00	*CF30-00
	Q3-40									
	Q3-60									
	Q4-60									
G21	Q3-80									
	Q4-80									
	Q5-80									
	Q3-100		ļ							
	Q4/5-100									
G21	V3-60									
	V3-80									
	V5-80									
	V5-100									
	Q3-50							Х		
	Q2/3-75							Х		
G23	Q3-100									
	Q4/5-100									
	Q5/6-125									
	2-45									
	2-60	1								
	3-60									
	2-75	1								
COAM	3-75								V	
GZ4IVI	4-75							X X	X	
	3/4-100 4/5-100							X	X	Х
	3/4-120							X	X	^
	4/5-120							X	X	Х
	4/5-140		 				 		^	
	Q3-50							X		
	Q3-75									
G26	Q3/4-100									
- -	Q4/5-100		-	 						
	Q5/6-125									
	Q2-70									
O20	Q3-105/120							Х		
	Q5-140/154						Х	X	Х	Х
	Q3-105/120							Х		
	Q3-105/120R							X		
0500	Q5-140/154	†					Х	Х	Х	Х
OF20	Q5-140/154R	<u> </u>	i e	<u> </u>			X	Х	X	X
	Q5-175/210R							X	X	X
	-245	1	 	 			 			X

Coil matches furnace and air volume.

Coil matches furnace physically. Check furnace air volume and total system pressure drop for satisfactory match with coil.

Coil matches air volume. Coil does not match furnace physically and requires field fabricated transition.

Coil does not match furnace physically and requires field fabricated transition. Check furnace air volume and total system pressure drop for satisfactory match with coil.

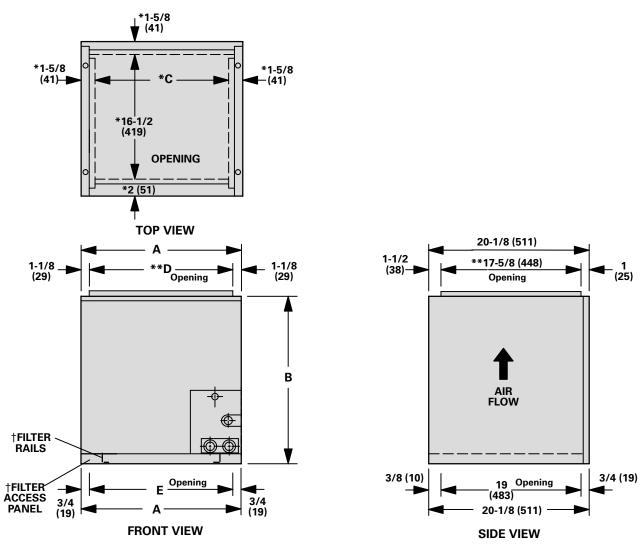
Does not Match

^{*}Coil matches furnace with optional CF30-00 adaptor base (46J43).

UP-FLO EMPTY COIL CABINETS

NOTE — Empty coil cabinet is equipped with a 5/8 inch (16mm) flange that may be bent up 90° for plenum connection on conventional up-flo furnace applications or to help in alignment with B24 Series Blower Units.

- *Dimensions before flange is bent up.
- **Dimensions after flange is bent up.



†Filter Rails are furnished with B24 Series Blower Units for field installation in empty coil cabinets.

Empty Cabinet	C22 Coil	Α		В		С		D		E	
Catalog No.	Model No.	in.	mm	in.	mm	in.	mm	in.	mm	in.	mm
98H79	C22-21	16-1/4	413	17	432	13	330	14	356	14-3/4	375
98H80	C22-26 C22-31	16-1/4	413	21	533	13	330	14	356	14-3/4	375
98H81	C22-26W C22-31W	21-1/4	540	21	533	18	457	19	483	19-3/4	502
98H82	C22-41	21-1/4	540	25-3/4	654	18	457	19	483	19-3/4	502
98H83	C22-46	26-1/4	667	25-3/4	654	23	584	24	610	24-3/4	629
98H84	C22-51 C22-65	26-1/4	667	28-3/4	730	23	584	24	610	24-3/4	629

EMPTY COIL CABINET TO FURNACE SELECTOR

Model No. Coll No. Col	Furnace	Empty Cabinet	98H79	98H80	98H81	98H80	98H81	98H82	98H83	98H84	98H84
G20E G20F			C22-21	C22-26			C22-31W	C22-41	C22-46	C22-51	C22-65
G20E		Q2-50			Х		Х				
G20E								Х	Х		
G20E G20X		Q2-75			Х		Х	Х			
G20X		Ω3-75			Х		Х	Х	Х		
G34-100	G20E G20X	Q4-75				Х			Х	Х	
G34-125	GZOX	Q3/4-100		X		Х			Х	Х	
GS/6-125		Q5/6-100									
G20E		Q3/4-125					Х				
Q3-40		Q5/6-125						Х			
G21 G21 G24-60 G3-80 G3-80 G3-80 G48-80 G5-80 G3-100 G48-100 G48-100 G48-100 C48-100 C48-100 C5-80	G20E	Q5/6-150							Х	Х	X
G21 G3-80 G3-80 G3-80 G3-80 G3-80 G3-80 G3-100 G3-100 G4/5-100 G4/5-100 C4/5-100 C5-80 V5-80 V5-80 V5-80 C2/3-75 C2/3-70		Q3-40		Х		Х			Х		
G21 G3.80 G4.80 G5.80 G5.80 G3.100 Q4/5-100 V3.60 X X X X X X X X X X X X X		Q3-60		Х		Х			Х		
G21		Q4-60				Х			Х	Х	
G24M G26M G27M	G21	Q3-80		Х		Х			Х		
G21	GZI	Q4-80				Х			Х	Х	
G21 G21 G21 G21 G21 G23 G23 G23		Q5-80									
G21		Q3-100						Х			
G21 V3-80 X		Q4/5-100									
Section Sect		V3-60									
V5-80	G21	V3-80	Χ	Х		Х			Х	Х	
G23 G23-50 Q2/3-75 Q2/3-75 X X X X X X X X X X X X X	G21	V5-80									
G23 G23-75 G3-100 X X X X X X X X X X X X		V5-100			X		X	Χ			
G23 Q3-100 Q4/5-100 Q5/6-125 2-45 2-60 X X X X X X X X X X X X X X X X X X X	G23	Q3-50			X		X		Х		
Q4/5-100 Q5/6-125 X X X X 2-46 X X X X 2-60 X X X X 3-60 X X X X 2-75 X X X X X 3-75 X X X X X X 4/5-100 X <td< td=""><td>Q2/3-75</td><td></td><td></td><td>X</td><td></td><td>X</td><td>Х</td><td>Х</td><td></td><td></td></td<>		Q2/3-75			X		X	Х	Х		
Q5/6-125		Q3-100		Х		Х					
G24M C24M		Q4/5-100							Х	Х	X
G24M G25-140/154R G26 G34A G25-140/154R G25-140/154R G24M G25-140/154R		Q5/6-125									
G24M		2-45									
G24M 4.75 3.75 X X X X X X X X X X X X X											
G24M 3-75 X X X X X X X X X X X X X								Х			
G24M 4-75 3/4-100 X X X X X X X X X X X X											
3/4-100											
4/5-100 X </td <td>G24M</td> <td></td> <td></td> <td></td> <td>Х</td> <td></td> <td>Х</td> <td>Х</td> <td></td> <td></td> <td></td>	G24M				Х		Х	Х			
3/4-120				Х		Х					
A/5-120											Х
4/5-140 X X X X X Q3-50 X X X X X Q3-75 X X X X X Q4/5-100 X X X X X Q5/6-125 X X X X X X Q2-70 X				Х		Х					-V-
G26											
G26 Q3/4-100 Q4/5-100 Q4/5-100 Q5/6-125 Q5-140/154 Q5-140/154R					V		V	V -		X	Х
G26							X X X				
Q4/5-100 X X X Q5/6-125 X X X X Q2-70 X X X X Q3-105/120 X X X X X Q5-140/154 X X X X X X Q3-105/120 X X X X X X X Q3-105/120R X	Gae				X	V	X	X	v	V	
O20 O2-70 X </td <td>920</td> <td></td> <td></td> <td></td> <td></td> <td>٨</td> <td></td> <td></td> <td></td> <td></td> <td>V</td>	920					٨					V
O20									^	Λ	٨
O20				V	V		V				
OF-20 OF-140/154 OF-14	O20			^	^			Y	У		
OF20	020									Y	Y
OF20				X	X	X	Χ				•
OF20											
Q5-140/154R X X X X					Α	^				Х	X
	OF20										
I U5-1/5/21UK II I I I I X I I I X I I I X I I I X I I X I I X I I X I I X I I X I I X I I X I I X I I X I I X		Q5-175/210R							X	X	X
-245 X											

Coil matches furnace and air volume.

Coil matches furnace physically. Check furnace air volume and total system pressure drop for satisfactory match with coil.

Coil matches air volume. Coil does not match furnace physically and requires field fabricated transition.

Coil does not match furnace physically and requires field fabricated transition. Check furnace air volume and total system pressure drop for satisfactory match with coil.

Does not Match

