

SUBMITTAL DATA - OUTDOOR UNIT

VPB312L4M-3G

VPB120L4M-3G + VPB120L4M-3G+VPB072L4M-3G

VRF Heat Pump

Heat Pump Outdoor Unit	For: Reference	Annroval	Review	Construction
System Designation:	Date:			
Schedule No.:	Location:			
Location:	Architect:			
Job:	Engineer:			

FEATURES

- · Split coil heat exchanger
- · Dual hinged electrical boxes for ease of
- · High-efficiency vapor injection inverter compressor
- · Intelligent Duty Cycle operation
- · Night Silent operation
- · Hinged service doors
- · Built-in service console

- · Built-in base pan heater
- · Heating Operation down to -22F
- · Low Ambient Cooling down to -10F w/ kit

WARRANTY

- · Compressor 10-year limited warranty
- All other components 10-year limited warranty *See warranty for details

SPECIFICATIONS		
PERFORMANCE		
Cooling Capacity ¹ (Btu/h)	Nominal	312,000
y (=)	Rated ²	298,000
EER	Ducted	10.6
	Non-Ducted	11.1
IEER	Ducted	20.7
	Non-Ducted	22.1
Heating Capacity¹ (Btu/h)	Nominal	351,000
	Rated ²	334,000
COP47	Ducted	3.73
	Non-Ducted	3.55
COP17	Ducted	2.51
	Non-Ducted	2 31

ELECTRICAL DATA	
Power Supply (Volts/Phase/Hertz)	460/3/60
Minimum Circuit Ampacity (A)	(2) 43+27.5
Maximum Overcurrent Protection (A)	(2) 45+30
Compressor RLA (A)	(2) 17+17+19.6
Number of Compressors	2+2+1
Outdoor Fan Power Input (W)	(2) 1200/1200+750/850
Outdoor Fan FLA (A)	(2) 2.2/2.4+1.4/1.6

GENERAL DATA	
Connection Ratio	50% to 130%
Maximum Number of Indoor Units	57
Refrigerant Type	R-410A
Factory Refrigerant Charge (each unit)	23.8 lbs.

NOTES

- Cooling and Heating capacity data is rated at the following
 - Cooling: 80°FDB / 67°FWB Indoor, 95°FDB Outdoor
 - Heating: 70°FDB Indoor, 47°FDB / 43°FWB Outdoor.
- Complies with AHRI 1230-2014 testing standards
- Operating Voltage Range 410V to 525V
- To achieve cooling lower than 5°F a Low ambient hood must be installed. This is purchased as an accessory.
- A local 115V power outlet is available as an accessory to provide local power for maintenance.



DIMENSIONS		VPB120	VPB120	VPB072			
Unit	Height	72	72	64-3/8			
Dimensions (in)	Width	68-1/2	68-1/2	52-3/4			
	Depth	32-5/8	32-5/8	31-1/2			
Main System Piping	յ (in)						
Liquid Pipe Connecti	on	3/4	3/4	5/8			
Gas Pipe Connection	1-1/4	1-1/4	1				
Balancing Pipework between Modules (in)							
L.P. Gas Balance Pipe Connection		1-1/4	1-1/4	1-1/8			
H.P. Gas Balance Pipe Connection		3/4	3/4 3/4				
Oil Balance Pipe Cor	nnection	5/16	5/16	5/16			
Unit Net Weight (lb)		1076	1076	800			







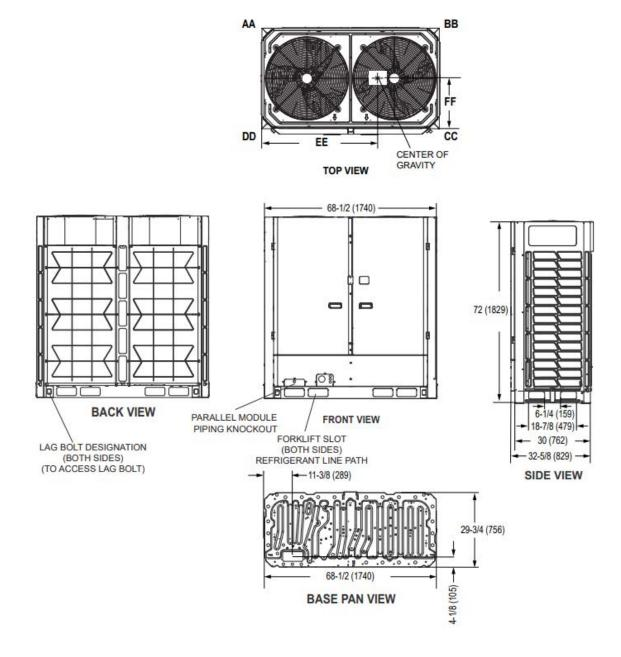
SUBMITTAL DATA - OUTDOOR UNIT VPB312L4M-3G

VPB120L4M-3G + VPB120L4M-3G+VPB072L4M-3G VRF Heat Pump

DIMENSIONAL DRAWINGS - INCHES (MM)

VPB120

CORNER WEIGHTS								
Model No.	AA		BB		CC		DD	
	lbs.	kg	lbs.	kg	lbs.	kg	lbs.	kg
096, 120L4M-3Y	171	78	262	119	327	148	318	144
096, 120L4M-3G	173	78	266	121	332	151	323	147





SUBMITTAL DATA - OUTDOOR UNIT

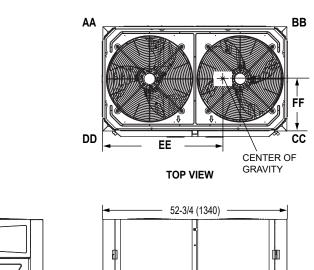
VPB312L4M-3G

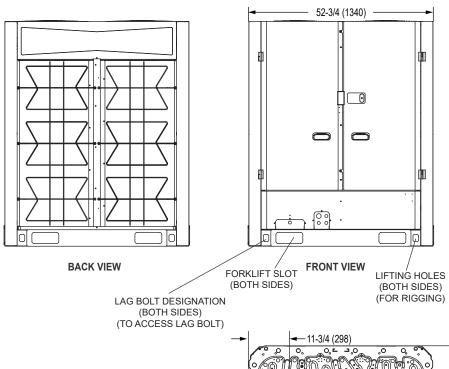
VPB120L4M-3G + VPB120L4M-3G+VPB072L4M-3G VRF Heat Pump

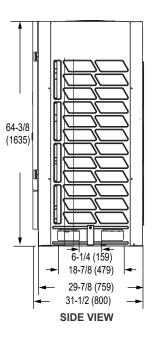
DIMENSIONAL DRAWINGS - INCHES (MM)

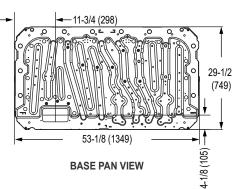
VPB072

CORNER WEIGHTS									
Model No.	AA		BB		С	CC		DD	
	lbs.	kg	lbs.	kg	lbs.	kg	lbs.	kg	
072L4M-3Y	118	54	198	90	206	93	245	111	
072L4M-3G	124	56	207	94	215	98	256	116	











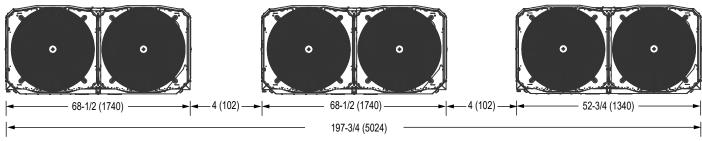
SUBMITTAL DATA - OUTDOOR UNIT

VPB312L4M-3G

VPB120L4M-3G + VPB120L4M-3G+VPB072L4M-3G
VRF Heat Pump

MULTI-MODULE INFORMATION

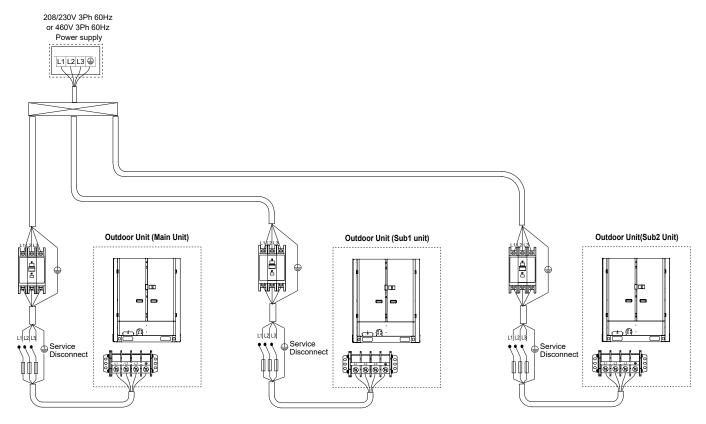
Multi-Module Dimensions



NOTE - All the outdoor units manifolded together should be installed at the same elevation.

TOP VIEW

Multi-Module Power



See page 1 for electrical data.

Total system MCA is calcuated by adding the MCA value of each module together to get the total system MCA.

Total system MOP is calcuated by adding the MOP value of each module together to get the total system MCA.