

SUBMITTAL DATA - OUTDOOR UNIT VRB288L4M-3G

VRB120L4M-3G + VRB096L4M-3G+VRB072L4M-3G

VRF Heat Recovery

Job:	Engine
Location:	Archite
Schedule No.:	Locatio
System Designation:	Date

Engine	er:			
Archite	ect:			
Locatio	on:			
Date:				
For:	Reference	Approval	Review	Construction

Heat Recovery Outdoor Unit

FE,	ΔТ			2
	Π	Un	ц с.,	2

- · Split coil heat exchanger
- · Dual hinged electrical boxes for ease of maintenance
- · High-efficiency vapor injection inverter compressor
- Intelligent Duty Cycle operation
- · Night Silent operation
- · Hinged service doors
- · Built-in service console
- · Built-in base pan heater
- · Heating Operation down to -22F
- · Low Ambient Cooling down to -10F w/ kit

WARRANTY

· Compressor - 10-year limited warranty

· All other components - 10-year limited warranty *See warranty for details

SPECIFICATIONS

PERFORMANCE		
Cooling Capacity ¹ (Btu/h)	Nominal	288,000
coomig capacity (Diam)	Rated ²	276,000
EER	Ducted	10.9
	Non-Ducted	11.3
IEER	Ducted	20.8
	Non-Ducted	22.1
SCHE	Ducted	28.3
	Non-Ducted	31.1
Heating Capacity ¹ (Btu/h)	Nominal	324,000
	Rated ²	308,000
COP47	Ducted	3.72
	Non-Ducted	3.70
COP17	Ducted	2.53
	Non-Ducted	2 42

ELECTRICAL DATA

Power Supply (Volts/Phase/Hertz)	460/3/60
Minimum Circuit Ampacity (A)	43+39.6+27.5
Maximum Overcurrent Protection (A)	45+40+30
Compressor RLA (A)	17+17+15.5+15.5+19.6
Number of Compressors	2+2+1
Outdoor Fan Power Input (W)	(2) 1200/1200+750/850
Outdoor Fan FLA (A)	(2) 2.2/2.4+1.4/1.6

130%
0A
bs.
-

NOTES

- Cooling and Heating capacity data is rated at the following 1. conditions: Cooling: 80°FDB / 67°FWB Indoor, 95°FDB Outdoor Heating: 70°FDB Indoor, 47°FDB / 43°FWB Outdoor.
- Complies with AHRI 1230-2014 testing standards 2.
- 3. Operating Voltage Range 410V to 525V
- To achieve cooling lower than 5°F a Low ambient hood must be 4. installed. This is purchased as an accessory.
- 5. A local 115V power outlet is available as an accessory to provide local power for maintenance.



DIMENSIONS		VRB120	VRB096	VRB072				
Unit	Height	72	72	64-3/8				
Dimensions (in) Width		68-1/2	68-1/2	52-3/4				
	Depth	32-5/8	32-5/8	31-1/2				
Main System Piping	(in)							
Liquid Pipe Connection	n	3/4	3/4	5/8				
Gas Pipe Connection		1-1/4	1-1/4	1				
Balancing Pipework between Modules (in)								
L.P. Gas Balance Pipe 1-1/4 1-1/4 1-1/8 Connection								
H.P. Gas Balance Pipe Connection	3/4	3/4	3/4					
Oil Balance Pipe Conr	5/16	5/16	5/16					
Unit Net Weight (lb)		1076	1076	800				



NOTE - Due to Lennox' ongoing commitment to quality, Specifications, Ratings and Dimensions subject to change without notice and without incurring liability. Improper installation, adjustment, alteration, service or maintenance can cause property damage or personal injury. Installation and service must be performed by a qualified installer and servicing agency.

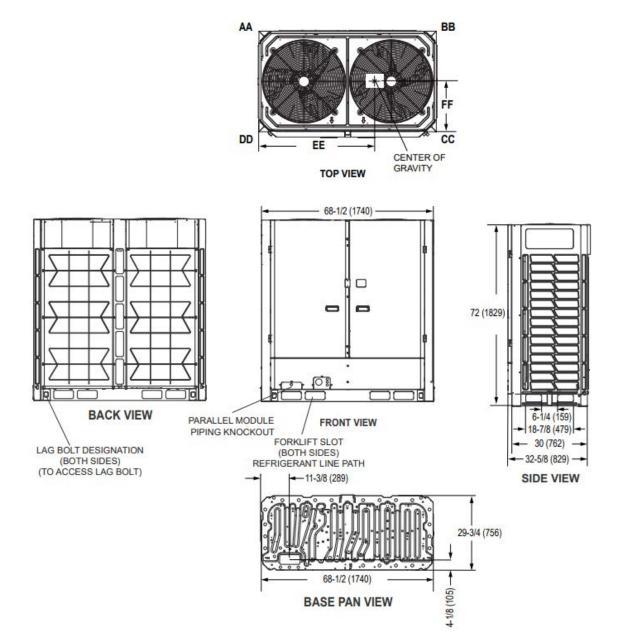


SUBMITTAL DATA - OUTDOOR UNIT **VRB288L4M-3G** VRB120L4M-3G + VRB096L4M-3G+VRB072L4M-3G **VRF Heat Recovery**

DIMENSIONAL DRAWINGS - INCHES (MM)

VRB120, VRB096

CORNER WEIGHTS								
Model No.	Model No. A		BB		CC		DD	
	lbs.	kg	Ibs.	kg	Ibs.	kg	lbs.	kg
096, 120L4M-3Y	171	78	262	119	327	148	318	144
096, 120L4M-3G	173	78	266	121	332	151	323	147



NOTE - Due to Lennox' ongoing commitment to quality, Specifications, Ratings and Dimensions subject to change without notice and without incurring liability. Improper installation, adjustment, alteration, service or maintenance can cause property damage or personal injury. Installation and service must be performed by a qualified installer and servicing agency. 495900 (202006) Installation and service must be performed by a qualified installer and servicing agency.

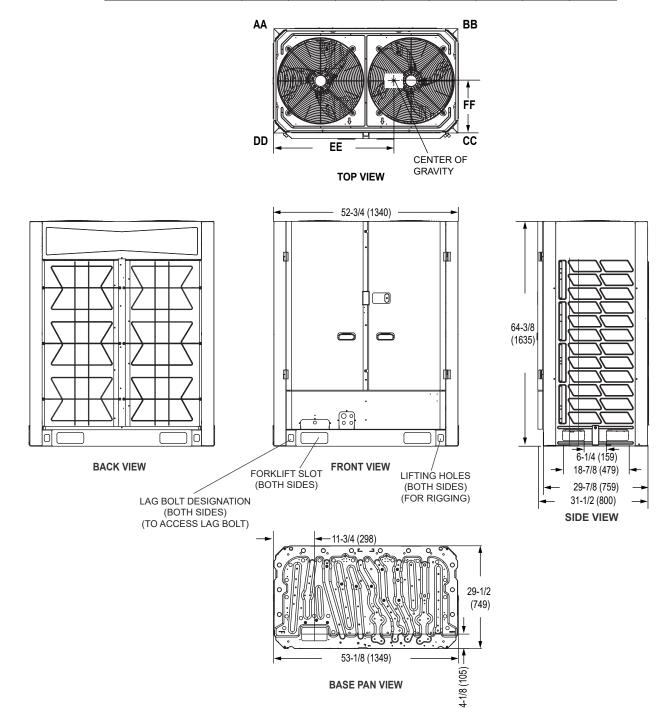


SUBMITTAL DATA - OUTDOOR UNIT **VRB288L4M-3G** VRB120L4M-3G + VRB096L4M-3G+VRB072L4M-3G **VRF Heat Recovery**

DIMENSIONAL DRAWINGS - INCHES (MM)

VRB072

CORNER WEIGHTS									
Model No.	o. AA			BB		CC		DD	
	lbs.	kg	lbs.	kg	lbs.	kg	lbs.	kg	
072L4M-3Y	118	54	198	90	206	93	245	111	
072L4M-3G	124	56	207	94	215	98	256	116	



 NOTE - Due to Lennox' ongoing commitment to quality, Specifications, realings and Dimensions of personal injury.

 Improper installation, adjustment, alteration, service or maintenance can cause property damage or personal injury.

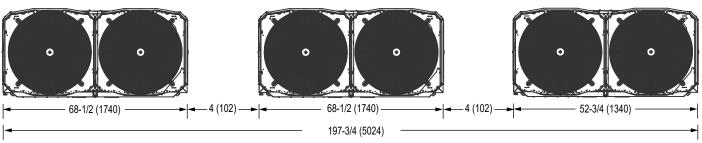
 495900 (202006)
NOTE - Due to Lennox' ongoing commitment to quality, Specifications, Ratings and Dimensions subject to change without notice and without incurring liability.



SUBMITTAL DATA - OUTDOOR UNIT VRB288L4M-3G VRB120L4M-3G + VRB096L4M-3G+VRB072L4M-3G VRF Heat Recovery

MULTI-MODULE INFORMATION

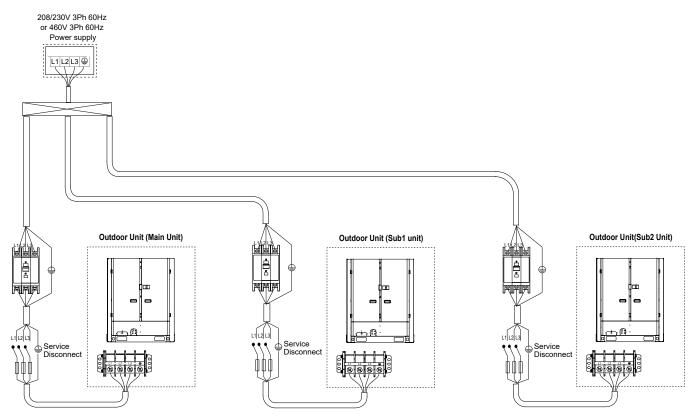
Multi-Module Dimensions



NOTE - All the outdoor units manifolded together should be installed at the same elevation.

TOP VIEW

Multi-Module Power



See page 1 for electrical data.

Total system MCA is calcuated by adding the MCA value of each module together to get the total system MCA.

Total system MOP is calcuated by adding the MOP value of each module together to get the total system MCA.

NOTE - Due to Lennox' ongoing commitment to quality, Specifications, Ratings and Dimensions subject to change without notice and without incurring liability.

Improper installation, adjustment, alteration, service or maintenance can cause property damage or personal injury. Installation and service must be performed by a qualified installer and servicing agency.