

SUBMITTAL DATA – **DUCTED**MLA009S4S-1P – MMDB009S4-2P

SINGLE ZONE MINI-SPLIT HEAT PUMP

Job:	Engineer: Architect: Date:	
Location:		
Schedule No.:		
System Designation:	For: ☐ Reference ☐ Approval ☐ Review ☐ Construction	

FEATURES

Outdoor Unit: MLA009S4S-1P



- Low Ambient Heating/Cooling
- DC =nverter 7 ontrol
- Compressor Overcurrent Protection
- Base Dan < eater
- Defrost 7 ontrol

Indoor Unit: MMDB009S4-2P



- Pre Heat Function
- Auto Restart
- Built-In Condensate Pump
- Three Selectable Fan Speeds
- Flare Connections
- LED Readout Panel

OPTIONAL ACCESSORIES
Hail Guards (M9GARD14Q-1)

Programmable Controller (M0STAT64Q-1)

Wired Remote Controller Included

PIPING	
Line Set and Elevation Guidelines	
Maximum Line Set Length ft. (m)	82 ft. (25 m)
Maximum Elevation - Outdoor Unit Below/Above Indoor Unit ft. (m)	33 ft. (10m)
Liquid Line Set Diameter (in.)	1/4
Gas Line Set Diameter (in.)	3/8
Pre-Charged (ft.)	25
Additional Charge of Refrigerant (oz/ft.)	0.16

PRODUCT WARRANTY

Compressor – Twelve year limited warranty*
All other covered components - Twelve year limited warranty*
*Product registration required









NOTE – Due to Lennox' ongoing commitment to quality, Specifications, Ratings, and Dimensions are subject to change without notice and without incurring liability. Improper installation, adjustment, alteration, service or maintenance can cause property damage or personal injury. Installation and service must be performed by a qualified installer and servicing agency.

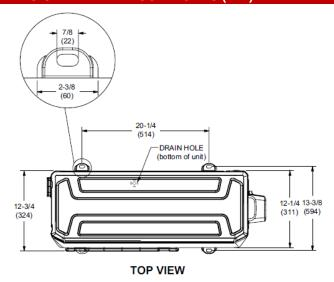


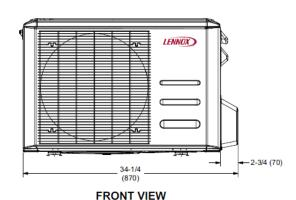
SUBMITTAL DATA - **DUCTED**MLA009S4S-1P - MMDB009S4-2P

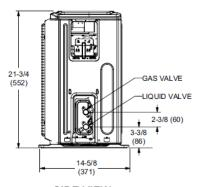
SINGLE ZONE MINI-SPLIT HEAT PUMP

OUTDOOR SPECIFICATIONS				
PERFORMANCE		GENERAL DATA		
Cooling Capacity (Btu/h) ¹	9,000	Connection Ratio (%)		100%
EER	13.5	Max. # of Indoor Units		1 unit
SEER	23	Sound Data (dBA) - Cooling/Heating		52/57
Heating Capacity (Btu/h) ¹	10,000	Refrigerant type		R-410A
HSPF	12	Factory refrigerant charge		3 lbs. 3 oz.
Outdoor Fan Total Air Volume (CFM)	1,120	DIMENSIONS		
Ambient Temperature Operating Range		Unit Dimensions (in)	Height	21-3/4
Cooling	-22°F - 122°F	Width		34-1/4
Heating	-22°F - 86°F		Depth	14-5/8
ELECTRICAL DATA		Shipping Weight (lb)		94
Power Supply (V/Hz/Φ)	208-230/60/1	Net Weight (lb)		88
Minimum Circuit Ampacity (A)	9	NOTES		
Maximum Overcurrent Protection (A)	15	Cooling and Heating Capacity data is rated at the following conditions: Cooling: 80°FDB / 67°FWB Indoor, 95°FDB Outdoor Heating: 70°FDB Indoor, 47°FDB / 43°FWB Outdoor		
Outdoor Fan Motor RLA (A)	0.38			lowing
Compressor RLA (A)	5.25			
No. of Compressors	1			

OUTDOOR DIMENSIONAL DRAWINGS - INCHES (MM)







SIDE VIEW

NOTE – Due to Lennox' ongoing commitment to quality, Specifications, Ratings, and Dimensions are subject to change without notice and without incurring liability. Improper installation, adjustment, alteration, service or maintenance can cause property damage or personal injury. Installation and service must be performed by a qualified installer and servicing agency.

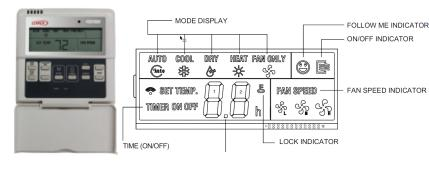


SUBMITTAL DATA – **DUCTED**MLA009S4S-1P – MMDB009S4-2P SINGLE ZONE MINI-SPLIT HEAT PUMP

INDOOR EDECIFICATIONS		
INDOOR SPECIFICATIONS		
PERFORMANCE		
Airflow (CFM)	High	340
	Medium	270
	Low	165
External Static Pressure (in. w.g.)		0 - 0.16
Sound Pressure (dBA)	High	38
	Medium	32
	Low	25
ELECTRICAL DATA		
Power Supply (V/Hz/Φ)		Supplied by ODU
Rated load amps (RLA)		1.11
Power Output (W)		55
DIMENSIONS		
Unit Dimensions (in)	Height	7-7/8
	Width	30-3/4
	Depth	19-7/8
Unit Net/Shipping Weight (lb)		38/49
PIPING		
Liquid/Gas O.D. Flare (in.)		1/4 , 3/8
Drain Connection O.D. (in.)		1

WIRED REMOTE CONTROLLER SPECIFICATIONS M0STAT61Q-1		
Input Voltage (V)	5Vdc	
Communication Cabling	Factory 4-wire harness	
Operating Temperature Range	23°F to 110°F	
Operating Humidity Range (RH)	40% ~ 90%	
Setpoint Range	62°F ~ 86°F	

DISPLAY



INDOOR DIMENSIONAL DRAWINGS - INCHES (MM)

