

SUBMITTAL DATA - WALL MOUNTED
MLA009S4S-1P – M WMA 009S4- 3 P

SINGLE ZONE MINI-SPLIT HEAT PUMP

Job:	
Location:	
Schedule No.:	
System Designation:	

FEATURES

Outdoor Unit: MLA009S4S-1P

Engineer:

Architect:

Date:

For: □ Reference □ Approval □ Review □ Construction

Indoor Unit: MWMA009S4-3P



- Low Ambient Heating/Cooling
- DC =nverter 7 ontrol
- Compressor Overcurrent Protection
- Base Dan < eater
- Defrost 7 ontrol



- Pre Heat Function
- Auto Restart
- Three Selectable Fan Speeds
- Flare Connections
- LED Readout
- Wireless Remote Included

PIPING

Line Set and Elevation Guidelines	
Maximum Line Set Length ft. (m)	82 ft. (25 m)
Maximum Elevation - Outdoor Unit Below/Above Indoor Unit ft. (m)	33 ft. (10m)
Liquid Line Set Diameter (in.)	1/4
Gas Line Set Diameter (in.)	3/8
Pre-Charged (ft.)	25 ft.
Additional Charge of Refrigerant (oz/ft.)	0.16

PRODUCT WARRANTY

Compressor – Twelve year limited warranty* All other covered components - Twelve year limited warranty*

*Product registration required

C CERTIFIED TM WWW.ahridirectory.org Unitary Small HP AHRI Standard 210/240 Certification applies only when the complete system is failed with AHRI



OPTIONAL ACCESSORIES

Non-Programmable Controller (M0STAT61Q-1) Programmable Controller (M0STAT64Q-1) Hail Guards (M9GARD14Q-1) Mini-Split IDU Controls Wiring Harness (19P86)*

*Required for BACnet & Lennox VRF Manager (LVM)





NOTE – Due to Lennox' ongoing commitment to quality, Specifications, Ratings, and Dimensions are subject to change without notice and without incurring liability. Improper installation, adjustment, alteration, service or maintenance can cause property damage or personal injury. Installation and service must be performed by a qualified installer and servicing agency.



SUBMITTAL DATA – WALL MOUNTED MLA009S4S-1P – MWMA009S4-3P

SINGLE ZONE MINI-SPLIT HEAT PUMP

OUTDOOR SPECIFICATIONS		
PERFORMANCE		
Cooling Capacity (Btu/h) ¹	9,000	
EER	14.5	
SEER	24	
Heating Capacity (Btu/h) ¹	10,900	
HSPF	10.5	
Outdoor Fan Total Air Volume (CFM)		
Ambient Temperature Operating Range		
Cooling	-22°F - 122°F	
Heating	-22°F - 86°F	
ELECTRICAL DATA		
Power Supply (V/Hz/Φ)	208-230/60/1	
Minimum Circuit Ampacity (A)	9	
Maximum Overcurrent Protection (A)	15	
Outdoor Fan Motor RLA (A)	0.38	
Compressor RLA (A)	5.25	
No. of Compressors	1	

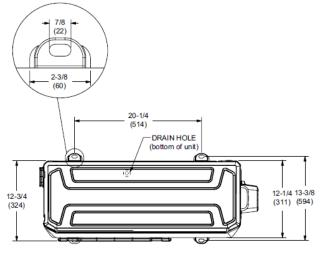
GENERAL DATA		
Connection Ratio (%)		100%
Max. # of Indoor Units		1 unit
Sound Data (dBA) - Cooling/Heating		52/57
Refrigerant type		R-410A
Factory refrigerant charge		3 lbs. 3 oz.
DIMENSIONS		
Unit Dimensions (in)	Height	21-3/4
	Width	34-1/4
	Depth	14-5/8
Shipping Weight (lb)		94
Net Weight (lb)		88
NOTES		

1. Cooling and Heating Capacity data is rated at the following conditions:

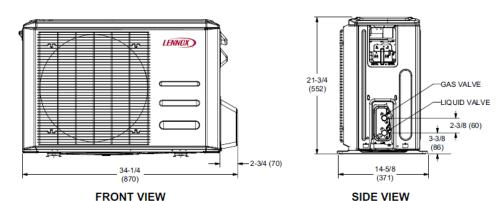
Cooling: 80°FDB / 67°FWB Indoor, 95°FDB Outdoor

Heating: 70°FDB Indoor, 47°FDB / 43°FWB Outdoor

OUTDOOR DIMENSIONAL DRAWINGS - INCHES (MM)



TOP VIEW



NOTE – Due to Lennox' ongoing commitment to quality, Specifications, Ratings, and Dimensions are subject to change without notice and without incurring liability. Improper installation, adjustment, alteration, service or maintenance can cause property damage or personal injury. Installation and service must be performed by a qualified installer and servicing agency.



SUBMITTAL DATA - WALL-MOUNTED MLA009S4S-1P - MWMA009S4-3P

SINGLE ZONE MINI-SPLIT HEAT PUMP

	TIONE
INDOOR SPECIFICA	NIUNS

Power Supply (V/Hz/Φ)

Rated load amps (RLA)

Power Output (W)

Unit Dimensions (in)

Unit Net/Shipping Weight (lb)

Liquid/Gas O.D. Flare (in.)

Drain Connection O.D. (in.)

DIMENSIONS

PIPING

PERFORMANCE		
Airflow (CFM)	High	370
	Medium	270
	Low	195
External Static Pressure (in. w.g.)		-
Sound Pressure (dBA)	High	41.7
	Medium	33.4
	Low	26.5
ELECTRICAL DATA		

Height

Width

Depth

WIRELESS REMOTE CONTROLLER SPECIFICATIONS

MUSTAT60Q-1	
Power Supply	2 AAA Batteries (Included)
Setpoint Range	62°F - 86°F
Operating Temperature Range	23°F - 140°F
Operating Humidity Range (RH)	40% to 90%
Effective Receiving Range	26 ft.

		<u>.</u>	Λ .	/
	ISF		4 Y	
-	· • ·		•••	

Supplied by ODU

0.06

20

11

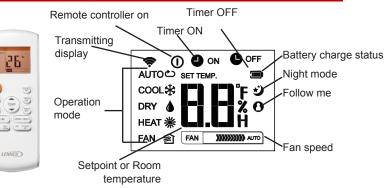
33-1/8

8-1/4

20/26

1/4 , 3/8

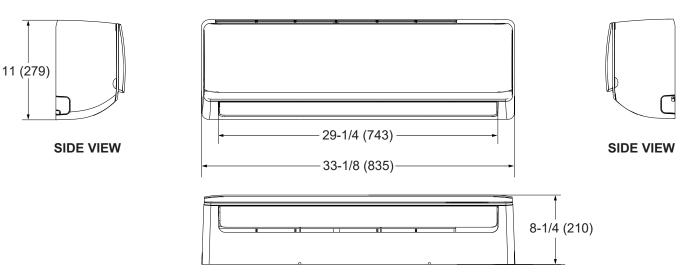
1



INDOOR DIMENSIONAL DRAWINGS - INCHES (MM)



TOP VIEW



BOTTOM VIEW

NOTE – Due to Lennox' ongoing commitment to quality, Specifications, Ratings, and Dimensions are subject to change without notice and without incurring liability. Improper installation, adjustment, alteration, service or maintenance can cause property damage or personal injury. Installation and service must be performed by a qualified installer and servicing agency.