

SUBMITTAL DATA AHU Control Kit V8AHUK048-3P VRF Heat Pump & Heat Recovery

Job:	Engineer:				
Location:	Architect:				
Schedule No.:	Location:				
System Designation:	Date:				
AHU Control Kit	For:	Reference	Approval	Review	Construction

FEATURES

- · Connect and control third-party furnaces, coils, and air handlers with Lennox VPB Mini-VRF, VPB Heat Pump or VRB Heat Recovery units
- Simple installation with 2 piping and 2 wiring connections
- · Internal dry contacts for controlling third-party furnace, coil or air handler
- · Temperature sensors to fix to third-party coil included

WARRANTY

SPECIFICATIONS

• 10-year limited warranty.*See warranty for details.

PERFORMANCE				
Design Capacity Range (Btu/h)		24,100 - 48,450		
Capacity Setting (Ton)		2-1/2, 3, 4		
Operating Range		-13 - 130°F		
ELECTRICAL DATA				
Power Supply (Volts/Hertz/Phas	e)	208-230/60/1		
DIMENSIONS				
DIMENSIONS				
Unit Dimensions (in)	Height	14-3/4		
	Width	17-7/8		
	Depth	6		
PIPING CONNECTIONS				
Piping Connections to Kit (in)	Liquid	3/8		
Total Pipe Length (ft)		3280		
Kit to IDU (ft)		16		
Vertical Separation	ODU Above	360		
	ODU Below	230		

WIRING			
ODU to AHU Kit	18 GA, 2-wire		
	conductor cable		
	(stranded and		
	shielded)		
AHU Kit to Third-Party Furnace or Air Handler	18 GA, 4-wire		
	conductor cable		
	(stranded and		
	shielded)		
AHU Kit to Local Wall-Mounted Controller	18 GA, 4-wire		
	conductor cable		
	(stranded and		
	shielded)		



REQUIRED COMPONENTS (SOLD SEPARATELY)

- Lennox VPB Mini-VRF, VPB Heat Pump or VRB Heat Recovery unit
- V0CTRL51P-3 or V0CTRL54P-3 Lennox VRF Controller

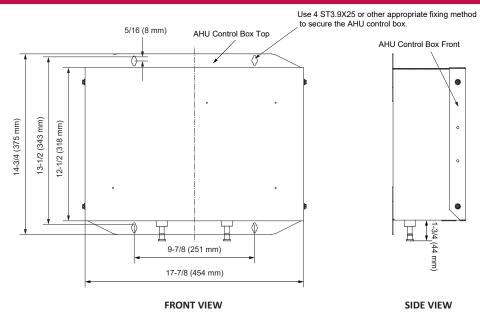
NOTES

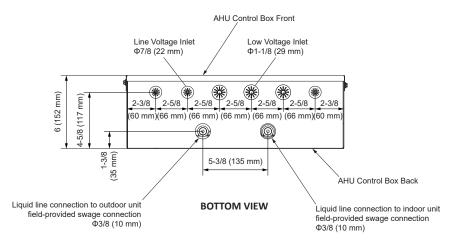
All designs with AHU Control Kit must be approved by Lennox VRF Operations team.



SUBMITTAL DATA AHU Control Kit V8AHUK048-3P VRF Heat Pump & Heat Recovery

DIMENSIONS - INCHES





AIR HANDLER UNIT SPECIFICATIONS

AHU Control Kit Model	Capacity Kbtu/h Air Handler Unit Air Flow Rate (CFM)		Air Handler Unit Coil Volume (in³)		
			Min.	Rec.	Max.
	30	881	141	166	190
V8AHUK048-3P	36	1175	188	221	254
	48	1310	209	246	283

NOTE - Air flow rate cannot exceed 400 CFM/Ton.

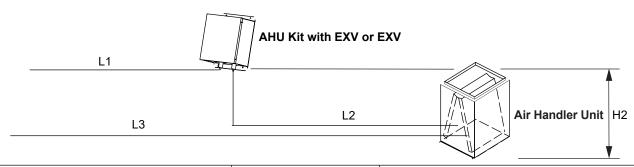


SUBMITTAL DATA AHU Control Kit V8AHUK048-3P VRF Heat Pump & Heat Recovery

PIPING

NOTE - See Refrigerant Pipe Selection Table to size Pipes

Description	Designation
Liquid Pipe	L1, L2
Vapor Pipe	L3



Piping Length			Permitted value	Piping
Piping Length	Maximum piping length	AHU Control Kit to indoor unit coil	16 ft. (5 m)	L2
Level Difference	Maximum level difference	AHU Control Kit to indoor unit coil	+/- 16 ft. (5 m)	H2